LIMIT DISTRIBUTIONS FOR KPZ GROWTH MODELS WITH SPATIALLY HOMOGENEOUS RANDOM INITIAL CONDITIONS

BY S. CHHITA¹, P. L. FERRARI¹ AND H. SPOHN

Durham University, Bonn University and TU München

For stationary KPZ growth in 1+1 dimensions, the height fluctuations are governed by the Baik–Rains distribution. Using the totally asymmetric single step growth model, alias TASEP, we investigate height fluctuations for a general class of spatially homogeneous random initial conditions. We prove that for TASEP there is a one-parameter family of limit distributions, labeled by the diffusion coefficient of the initial conditions. The distributions are defined through a variational formula. We use Monte Carlo simulations to obtain their numerical plots. Also discussed is the connection to the six-vertex model at its conical point.

1. Introduction. For stochastic growth models in the Kardar–Parisi–Zhang (KPZ) universality class over a one-dimensional substrate, the height fluctuations "always" broaden as $t^{1/3}$. On the other hand, the full probability density function depends on the choice of the initial data. As is well known, for a flat initial surface, h(x, t = 0) = 0, the large t fluctuations of h(0, t) are distributed according to the GOE Tracy–Widom distribution [8, 41, 54]. In contrast, if the height profile is macroscopically curved, then GOE has to be replaced by GUE [2, 4, 11, 27, 34, 46, 53]. Such dependence is not so easily inferred directly from the growth dynamics. But if one switches to the equivalent model of a directed polymer in a space–time random potential, then one end point of the polymer is fixed, while the constraints for the other end point depend on the initial conditions. For example, in the curved case the other end point is fixed and in the flat case the other end point is sampled along a straight line. The size of the polymer-free energy fluctuations is robust, but the probability density is sensitive to the particular end point sampling.

In our contribution, we study such dependence in case the initial slopes are statistically homogeneous. Besides flat, the only other known explicit example refers to initial heights which fluctuate as two-sided Brownian motion. If as a surface growth model we consider the one-dimensional KPZ equation,

(1.1)
$$\partial_t h = \frac{1}{2} (\partial_x h)^2 + \frac{1}{2} \partial_x^2 h + \xi$$

Received December 2016; revised June 2017.

¹Supported by the German Research Foundation in the Collaborative Research Center 1060 "The Mathematics of Emergent Effects", project B04.

MSC2010 subject classifications. 82C24, 82C41, 82C22.

Key words and phrases. Stochastic model for surface growth, directed polymer, universal distributions.

with $\xi(x,t)$ normalized space–time white noise, then the time-stationary initial data are

$$(1.2) h(x,0) = B(x)$$

with B(x) a two-sided Brownian motion. As proved in [10],

(1.3)
$$h(0,t) \simeq -\frac{1}{24}t + (t/2)^{1/3}\xi_{BR}$$

for large t and the random amplitude ξ_{BR} is Baik–Rains distributed [7]. The same limit distribution has been established for other stochastic growth models with stationary initial conditions; see [1, 7, 26, 32].

Our interest are spatially homogeneous random initial data; however, dropping the assumption of being time-stationary under the growth dynamics. This is physically a rather natural assumption, since it is realized by initial slopes being approximately independent. In fact, we will exclusively focus on the one-sided growing single-step model, *alias* TASEP, with initial slope (= particle) configuration $\eta_j(t=0)=\eta_j$ taking values 0, 1. The restriction to spatially homogeneous initial slopes means that $\{\eta_j|j\in\mathbb{Z}\}$ is a stationary stochastic process. We assume the validity of a functional central limit theorem

(1.4)
$$\lim_{\ell \to \infty} \frac{2}{\sqrt{\ell}} \sum_{j=0}^{\lceil \gamma x \ell \rceil} (\eta_j - \langle \eta_0 \rangle) = \sigma B(x)$$

for some $\sigma \geq 0$. Time-stationary corresponds to $\{\eta_j | j \in \mathbb{Z}\}$ being Bernoulli. In (1.4), γ is a scaling constant set such that $\sigma = 1$ for Bernoulli. As to be shown, if $\sigma = 0$, then the height fluctuations are GOE Tracy–Widom distributed, thereby confirming a conjecture of [44] in the context of the KPZ equation. In our contribution, we will argue, and prove under additional assumptions, that for translation invariant random initial data the universality classes are labeled by σ . For each σ , there is a distinct distribution function $F^{(\sigma)}(s)$, as defined through the variational formula

$$(1.5) F^{(\sigma)}(s) = \mathbb{P}\Big(\sup_{x \in \mathbb{R}} \{\sqrt{2}\sigma B(x) + \mathcal{A}_2(x) - x^2\} \le s\Big).$$

Here, $A_2(x)$ is the Airy process, independent of the two-sided Brownian motion B(x). To indicate our main result, let us denote by ρ the expected density of particles and by j the expected (infinitesimal) current of particles. Time correlations are significant only close to the ray $\{j=j'(\rho)t\}$. Thus if $j'(\rho)=0$, the height fluctuations close to the origin, as obtained from $\eta_j(t)$, are governed by $F^{(\sigma)}(s)$ in the large t limit. In case $j'(\rho) \neq 0$, $F^{(\sigma)}(s)$ will be observed only when properly centered (see, e.g., [26] in the case $\sigma=1$).

Our proof, to be detailed in Section 2, uses the last passage percolation (LPP) picture. We rely on several nontrivial results obtained only recently, the most important ones being tightness [16] for the point-to-point process with ending points

on horizontal lines, and the one-point slow-decorrelation [20]. Finally, one also needs to know the convergence of the finite-dimensional distributions [14]. These ingredients can be used to obtain a functional slow-decorrelation result (Theorem 2.10); see [22] for the discrete time counterpart. Interestingly, this latter result then implies tightness of the point-to-point process along generic lines (see, e.g., Corollary 2.12), which is a result not covered by the elegant and soft arguments of [16].

Two recent contributions are close to our work. In the context of the KPZ equation, Quastel and Remenik [44] investigate domains of attraction for general initial conditions. In this model, the convergence to the Airy process is not available. Instead the authors have to rely on a tightness argument, which yields weaker results. Corwin, Liu and Wang [22] study the discrete time TASEP, which maps to last passage percolation with geometric random variables. In their main result, Theorem 2.7 of [22], they consider a general class of initial conditions and derive a variational formula of the form (1.5) with $\sqrt{2}\sigma B(x)$ replaced by the limiting initial condition. We will comment on the relation of [22, 44] to our contribution after Corollary 2.4.

As already proved in [35], $F^{(0)}(s) = F_{GOE}(2^{2/3}s)$, with F_{GOE} the GOE Tracy–Widom distribution. As follows from our results, for $\sigma = 1$ we conclude that

(1.6)
$$F^{(1)}(s) = \mathbb{P}\left(\sup_{x \in \mathbb{R}} \{\sqrt{2}B(x) + \mathcal{A}_2(x) - x^2\} \le s\right) = F_{BR}(s),$$

where $F_{\rm BR}$ is the Baik–Rains distribution function [7]; see Corollary 2.4. For all other values of σ , we have to rely on Monte Carlo simulations, which will be reported in Section 3. A convenient choice is to simulate the TASEP dynamics and to independently sample η_j as a reversible Markov chain. The average density is taken as $\frac{1}{2}$ and varying the only remaining parameter one can achieve $0 \le \sigma < \infty$. To check the claimed universality, we also simulate the diagonal transfer matrix of the six-vertex model at its stochastic point; see Section 4. For the equilibrium Gibbs measure of this model, the Baik–Rains distribution has been proved recently [1].

A further explicit solution of the variational problem (1.5) results by dropping the Airy term,

(1.7)
$$\mathbb{P}\left(\sup_{x\in\mathbb{R}}\left\{B(x)-x^2\right\}\leq s\right).$$

Formally, one scales s as $\sigma^{4/3}$ and takes the limit $\sigma \to \infty$; see the Appendix. The solution to (1.7) is studied in [30]. Its probability density vanishes for s < 0 and decays as a stretched exponential with power $\frac{3}{2}$ for $s \to \infty$. This information can be used to obtain for large σ an explicit approximation to $F^{(\sigma)}$.

- **2.** Convergence to the variational formula. In this section, we prove the variational formula (1.5) for the totally asymmetric simple exclusion process (TASEP) in continuous time, which is directly related to the last passage percolation (LPP) model with exponential waiting times. Thus we first recall the models and their well-known relation.
- 2.1. TASEP and LPP. Let us first recall the relation between TASEP and LPP. A last passage percolation (LPP) model on \mathbb{Z}^2 with independent random variables $\{\omega_{i,j}, i, j \in \mathbb{Z}\}$ is the following. An *up-right path* $\pi = (\pi(0), \pi(1), \ldots, \pi(n))$ on \mathbb{Z}^2 from a point A to a point E is a sequence of points in \mathbb{Z}^2 with $\pi(k+1) \pi(k) \in \{(0,1), (1,0)\}$, with $\pi(0) = A$ and $\pi(n) = E$, and where n is called the length $\ell(\pi)$ of π . Now, given a set of points S_A and E, one defines the last passage time $L_{S_A \to E}$ as

(2.1)
$$L_{S_A \to E} = \max_{\substack{\pi: A \to E \\ A \in S_A}} \sum_{1 \le k \le \ell(\pi)} \omega_{\pi(k)}.$$

Finally, we denote by $\pi_{S_A \to E}^{\max}$ any maximizer of the last passage time $L_{S_A \to E}$. For continuous random variables, the maximizer is a.s. unique.

TASEP is an interacting particle system on \mathbb{Z} with state space $\Omega = \{0, 1\}^{\mathbb{Z}}$. Here, η is the occupation variable, which is 1 at site j if and only if j is occupied by a particle. TASEP has generator L given by [40]

(2.2)
$$Lf(\eta) = \sum_{j \in \mathbb{Z}} \eta_j (1 - \eta_{j+1}) \left(f(\eta^{j,j+1}) - f(\eta) \right),$$

where f are local functions (depending only on finitely many sites) and $\eta^{j,j+1}$ denotes the configuration η with the occupations at sites j and j+1 interchanged. Notice that for the TASEP the ordering of particles is preserved. That is, if initially one orders from right to left as

$$\cdots < x_2(0) < x_1(0) < 0 \le x_0(0) < x_{-1}(0) < \cdots$$

then for all times $t \ge 0$ also $x_{n+1}(t) < x_n(t), n \in \mathbb{Z}$.

Concerning the mapping between TASEP and LPP, the $\omega_{i,j}$ in the LPP is the waiting time of particle j to jump from site i-j-1 to site i-j. By definition, $\omega_{i,j}$ are $\exp(1)$ i.i.d. random variables. Let $S_A = \{(u,k) \in \mathbb{Z}^2 : u = k + x_k(0), k \in \mathbb{Z}\}$. Then the relationship between TASEP and LPP is given by

$$(2.3) \mathbb{P}(L_{S_A \to (m,n)} \le t) = \mathbb{P}(x_n(t) \ge m - n).$$

Further, for m = n,

$$(2.4) \mathbb{P}(L_{S_A \to (n,n)} \le t) = \mathbb{P}(x_n(t) \ge 0) = \mathbb{P}(J(t) \ge n),$$

where J(t) counts the number of jumps from site 0 to site 1 during the time-span [0, t].

To state the variational problem for TASEP, we have to first reformulate the TASEP as a growth process by introducing the height function h(j, t), which is defined by

(2.5)
$$h(j,t) = \begin{cases} 2J(t) + \sum_{i=1}^{j} (1 - 2\eta_i(t)) & \text{for } j \ge 1, \\ 2J(t) & \text{for } j = 0, \\ 2J(t) - \sum_{i=j+1}^{0} (1 - 2\eta_i(t)) & \text{for } j \le -1, \end{cases}$$

for $j \in \mathbb{Z}$, $t \ge 0$.

The well-studied cases corresponding to $\sigma=0$, respectively, $\sigma=1$, in (1.5), are obtained by choosing periodic initial conditions $[x_j(0)=-2j, j\in\mathbb{Z}]$, respectively, stationary initial conditions [39] $[\eta_i(0), i\in\mathbb{Z}]$, are taken to be i.i.d. Bernoulli- ρ random variables, $\rho\in(0,1)$]. In this work, we consider for simplicity $\rho=1/2$ because in this case the characteristic lines for the associated PDE (Burgers' equation) corresponds to the space–time lines with fixed spatial coordinate. Considering other densities does not require any additional technical difficulty, as one introduces appropriate space-shifts, which only slightly complicates the formulas. Here is the assumption on the initial condition.

ASSUMPTION 2.1. The height function $j \mapsto h(j, 0)$ weakly (in the uniform topology on bounded sets) converges under a Brownian scaling to a two-sided Brownian motion with drift 0 and diffusion constant σ^2 . Explicitly,

(2.6)
$$x \mapsto \frac{h([\gamma \ell x], 0)}{\sqrt{\ell}} \to \sigma B(x) \quad \text{as } \ell \to \infty,$$

where B is a standard two-sided Brownian motion. Here, γ is a model-dependent scaling constant fixed by the property that $\sigma = 1$ is the stationary case.

THEOREM 2.2. Let us define the distribution function

(2.7)
$$F^{(\sigma)}(s) := \mathbb{P}\left(\max_{u \in \mathbb{R}} \left[\sqrt{2\sigma}B(u) + \left(\mathcal{A}_2(u) - u^2\right)\right] \le s\right).$$

Then, under Assumption 2.1, *for any* $s \in \mathbb{R}$ *it holds*

(2.8)
$$\lim_{t \to \infty} \mathbb{P}(h(0, t) \ge t/2 - s(t/2)^{1/3}) = F^{(\sigma)}(s).$$

REMARK 2.3. Theorem 2.2 is for a class of initial condition of particular interest. We state two simple extensions for which the proof requires only minimal modifications:

(a) One could drop the assumption of translation-invariance for the initial height profile, such that the limit on the right-hand side of (2.6) will be another nondegenerate limit process, say \mathcal{R} . As soon as the condition (2.16) in the proof is satisfied

for \mathcal{R} instead of σB , then Theorem 2.2 will also hold, where of course $\sqrt{2}\sigma B(u)$ is replaced by $\sqrt{2}\mathcal{R}(u)$.

(b) As opposed to considering the reference point x = 0, one could choose instead the reference point $x = 2\xi(t/2)^{2/3}$, which then leads to

(2.9)
$$\lim_{t \to \infty} \mathbb{P}\left(h\left(2\xi(t/2)^{2/3}, t\right) \ge t/2 - s(t/2)^{1/3}\right) \\ = \mathbb{P}\left(\max_{u \in \mathbb{R}}\left[\sqrt{2}\sigma B(u) + \left(A_2(u) - (u - \xi)^2\right)\right] \le s\right).$$

For fixed σ , $\xi \mapsto \max_{u \in \mathbb{R}} [\sqrt{2}\sigma B(u) + (\mathcal{A}_2(u) - (u - \xi)^2)]$ can be viewed as a stochastic process. The $\sigma = 0$ process is known as the Airy₁ process [12, 45] and $\sigma = 1$ process as the Airy_{stat} process [5]. Thus we arrived at a one-parameter family of interpolating processes. It is distinct from the flat to stationary transition discussed in (1.27) of [44] or in (56) of [22], which is obtained from mixed initial conditions and by varying the reference point.

For the TASEP with Bernoulli initial measure, $\sigma = 1$, the limiting distribution of the rescaled height function has been identified in [26] with the Baik–Rains distribution $F_{\rm BR}$ [7]. Thus we arrive at a variational characterization of the Baik–Rains distribution.

COROLLARY 2.4. The Baik–Rains distribution is determined by

$$(2.10) F_{\mathrm{BR}}(s) = \mathbb{P}\Big(\sup_{x \in \mathbb{R}} \{\sqrt{2}B(x) + \mathcal{A}_2(x) - x^2\} \le s\Big).$$

As mentioned in the Introduction, variational formulas for LPP with geometric random variables are studied in [22]. Theorem 2.7 of [22] provides a variational formula for a class of generic initial conditions. Basically, the assumptions on the LPP problem (which corresponds to assumptions on the initial particle distributions) are such that the, possibly random, starting line S_A for the LPP problem with end-point E, for example, to $E = (\ell, \ell)$, satisfies: (a) S_A scales to a nontrivial limit process under Brownian scaling in a $M\ell^{2/3}$ -neighborhood of the origin, called central region, and (b) beyond the central region, the law of large number from points $A \in S_A$ to E is strictly decreasing upon moving A away from the origin.

With the use of the convergence to finite-dimensional distributions, tightness, and slow-decorrelation, condition (a) implies the convergence to a variational process similar as (2.7) but restricted to [-M, M]. In our paper, this part of the argument follows [22], except for using tightness on horizontal lines.

Condition (b) implies that the starting point of maximizer from S_A to E is localized around the origin. More precisely, the probability that the maximizer does not start from the central region goes to 0 as $M \to \infty$, with a bound uniform in ℓ . From a technical point of view, this bound turns out to be nontrivial. In [22], this

step is mastered by using a bound coming from the Gibbs' property of a underlying nonintersecting line ensemble. In our paper, this step is considerably simplified by studying the LPP from lines S_A which have piece-wise the slope -1. For an illustration, we refer to the dashed lines in Figure 2. Our line is not optimally close to the line with constant LPP as in [22], but close enough to obtain Theorem 2.2. The case of slope -1 can be analyzed using the explicit correlation kernel available in [13], for which we derive a simple bound; see Lemma 2.7.

The stationary measures of the discrete time TASEP are given by a Markov chain [47, 55] as the one discussed below. Applying the general theorem of [22] to this setting leads to the variational formula (2.9) with $\sigma = 1$. However, the identity (2.10) cannot be concluded, since, to our knowledge, the limiting distribution $F_{\rm BR}$ has not been established for the discrete time TASEP with parallel update. In the discrete time setting, the convergence to $F_{\rm BR}$ is only proven for the discrete time polynuclear growth model with external sources [7].

The variational expression (2.10) is written also in [44], except that A_2 is not rigorously identified as the Airy₂ process, although there is no reason to doubt. The respective missing technical steps are explained in Theorem 1.5 of [44] and subsequent remarks.

2.2. *Initial condition for the simulation*. In our Monte Carlo simulations (see Section 3), the initial data are generated by the following Markov chain: $\{\eta_j(0), j \in \mathbb{Z}\}$ is a stationary Markov chain with transition matrix

(2.11)
$$T = \begin{pmatrix} \alpha & 1 - \alpha \\ 1 - \alpha & \alpha \end{pmatrix}.$$

The stationary one-point distribution is $\mathbb{P}(\eta_i = 0) = \mathbb{P}(\eta_i = 1) = 1/2$.

LEMMA 2.5. The height function obtained through the stationary Markov chain with transition matrix T satisfies Assumption 2.1 with $\gamma=1$ and $\sigma^2=\alpha/(1-\alpha)$.

This result can be obtained in various ways. One can use the coupling contained in the proof of Theorem 1 of [48] between a Brownian motion and the correlated random walk, which replaces the standard Skorokhod embedding in the proof of Donsker's theorem for the convergence of random walks to Brownian motions. Another option is to consider the two last increment of the height function as the state of the system and then one recovers the Markov property. Using the fact that the height function is then a linear functional of the Markov process one recovers the result by using the Kipnis–Varadhan theorem [37].

2.3. *Proof of Theorem* 2.2. The key ingredients to prove Theorem 2.2 are (a) functional slow-decorrelation, (b) bounds that ensures that the optimizer stays within a specific region. Due to Lemma 2.5, we know that the random line for

the discrete model converges weakly to a Brownian motion as a continuous function. Therefore, we know that if we restrict the maximization problem to a region of width $M\ell^{2/3}$ around the origin, the random line will typically deviate from the anti-diagonal of order $\sqrt{M}\ell^{1/3}$. We will prove a functional slow-decorrelation which says that the fluctuations of the LPP problem from the anti-diagonal and those lines at distance $\mathcal{O}(\ell^{\nu})$ away from it with $\nu < 1$, do not exceed $\varepsilon \ell^{1/3}$ for any $\varepsilon > 0$, in the $\ell \to \infty$ limit. This gives control of the LPP from the random line, when restricted to a $M\ell^{2/3}$ -neighborhood of the origin. Finally, we show that the probability that the maximizer starts more than $M\ell^{1/3}$ away from the origin tends to zero as M tends to infinity (we get a bound in M which goes to zero and which is uniform in ℓ).

One main difference between our proof and the one of the case of geometric random variables of [22] is that we do not use the Gibbs property of the associated multilayer model to bound the probability of LPP from small segments through point-to-point probabilities, rather we bound this probability directly using the fact that the kernel for the half-line problem is known. This simplifies the approach for the estimates of the moderate/large deviations made in [22]. To prove the functional slow-decorrelation theorem, we need a tightness result, which for exponential random variables was recently obtained by Cator and Pimentel with an elegant argument [16]. Interestingly, the functional slow-decorrelation allows to deduce tightness on other space—time cuts, where the soft-argument does not directly apply.

PROOF OF THEOREM 2.2. The randomness from the initial conditions and the randomness from the dynamics provide two independent sources of randomness in the system. From the LPP perspective, these two sources become the randomness of the weights $\omega_{i,j}$'s, respectively. As the LPP only allows up-right paths, these must be contained inside the set $\mathcal{B}_{\ell} = \{(m,n) \in \mathbb{R}^2 | m,n \leq \frac{1}{4}\ell\}$. All the sets that defined below are subsets of \mathcal{B}_{ℓ} , but we do not write it explicitly to simplify the notation. For instance, here we write $\mathcal{L} = \{(k + x_k(0), k), k \in \mathbb{Z}\}$ instead of $\{(k + x_k(0), k), k \in \mathbb{Z}\} \cap \mathcal{B}_{\ell}$. Set $t = \ell + 2^{2/3}\ell^{1/3}s$, which means that $\ell = t - 2^{2/3}t^{1/3}s + o(t^{-1/3})$, and (2.4) gives

$$\mathbb{P}(h(0,t) \ge t/2 - s(t/2)^{1/3})
= \mathbb{P}\left(J(t) \ge \frac{1}{4}t - s2^{-4/3}t^{1/3}\right)
= \mathbb{P}(L_{\mathcal{L} \to (\frac{1}{4}t - s2^{-4/3}t^{1/3}, \frac{1}{4}t - s2^{-4/3}t^{1/3})} \le t)
= \mathbb{P}(L_{\mathcal{L} \to (\ell/4, \ell/4)} \le \ell + 2^{2/3}\ell^{1/3}s) = \mathbb{P}(E_{\mathcal{L}, \ell, s}),$$

where we define the event

(2.13)
$$E_{\mathcal{L},\ell,s} = \{ L_{\mathcal{L} \to (\ell/4,\ell/4)} \le \ell + 2^{2/3} \ell^{1/3} s \}.$$

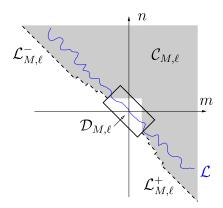


FIG. 1. Illustration of the main lines and domains used in the proof. The domain $\mathcal{C}_{M,\ell}$ is the gray one, while $\mathcal{D}_{M,\ell}$ is the rectangular region. The thick dashed lines are $\mathcal{L}_{M,\ell}^{\pm}$.

For any given $M \ge 1$, we define the domains

(2.14)
$$\mathcal{D}_{M,\ell} = \{(m,n) \in \mathbb{R}^2 | |m+n| \le (\ell/2)^{2/3}, |m-n| \le 2M(\ell/2)^{2/3} \},$$
 and $\mathcal{C}_{M,\ell} = \mathcal{C}_{M,\ell}^+ \cup \mathcal{C}_{M,\ell}^-$, where

(2.15)
$$C_{M,\ell}^{-} = \bigcup_{k=1}^{\varepsilon_0 \ell^{1/3}/M} \left\{ (m,n) \in \mathbb{R}^2 | n \ge kM(\ell/2)^{2/3}, \right.$$
$$m + n \ge -\frac{1}{4} k^2 M^2 (\ell/2)^{1/3} \right\}$$

is the region on the right of $\mathcal{L}_{M,\ell}^-$, and $\mathcal{C}_{M,\ell}^+$ is the mirror image of $\mathcal{C}_{M,\ell}^-$ with respect to the axis $\{m=n\}$; see Figure 1. For a standard two-sided Brownian motion B,

$$\lim_{M \to \infty} \lim_{\ell \to \infty} \mathbb{P}\left(\left\{\left(\frac{1}{2}(x + \sigma B(x)), \frac{1}{2}(\sigma B(x) - x)\right), x \in \mathbb{R}\right\} \subset \mathcal{D}_{M,\ell} \cup \mathcal{C}_{M,\ell}\right)$$

$$= 1.$$

This, together with the weak convergence of \mathcal{L} to σB (rotated by 45°) (see Lemma 2.5 below), implies that

(2.17)
$$\lim_{M \to \infty} \lim_{\ell \to \infty} \mathbb{P}(\mathcal{L} \subset \mathcal{D}_{M,\ell} \cup \mathcal{C}_{M,\ell}) = 1,$$

and consequently

(2.18)
$$\lim_{M \to \infty} \lim_{\ell \to \infty} \mathbb{P}(E_{\mathcal{L},\ell,s}) = \mathbb{P}(E_{\mathcal{L},\ell,s} \cap \{\mathcal{L} \subset \mathcal{D}_{M,\ell} \cup \mathcal{C}_{M,\ell}\}).$$

For notational simplicity, let us denote by $\mathbb{P}_M(\cdot) = \mathbb{P}(\cdot \cap \{\mathcal{L} \subset \mathcal{D}_{M,\ell} \cup \mathcal{C}_{M,\ell}\}).$

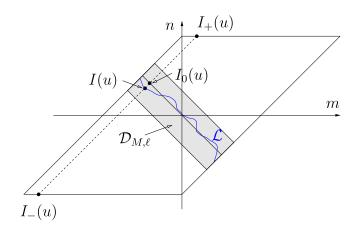


FIG. 2. LPP with random initial condition \mathcal{L} .

By definition of the LPP time, $L_{\mathcal{L} \to (\ell/4,\ell/4)} = \max_{I \in \mathcal{L}} L_{I \to (\ell/4,\ell/4)}$. The maximum is obtained a.s. at a unique point (as the random waiting times have densities). Notice that $E_{\mathcal{L},\ell,s}$ holds if and only if both $E_{\mathcal{L} \cap \mathcal{D}_{M,\ell},\ell,s}$ and $E_{\mathcal{L} \cap \mathcal{C}_{M,\ell},\ell,s}$ hold. Theorem 2.6 below implies that for any given $M \geq M_0$ (with M_0 a constant)

uniformly for $\ell \geq \ell_0$, where C and c are constants independent of ℓ . Therefore,

(2.20)
$$\lim_{M \to \infty} \lim_{\ell \to \infty} \mathbb{P}_M(E_{\mathcal{L},\ell,s}) = \lim_{M \to \infty} \lim_{\ell \to \infty} \mathbb{P}_M(E_{\mathcal{L} \cap \mathcal{D}_{M,\ell},\ell,s}).$$

For a given I, we denote by I_0 its orthogonal projection on the line $\{(m,n) \in \mathbb{R}^2 | m+n=0\}$, that is, the anti-diagonal. We now introduce the following coordinates: $I_0 = I_0(u) = u(\ell/2)^{2/3}(-1,1)$ and for this I_0 , we denote by I = I(u) the point on \mathcal{L} connected to $I_0(u)$ by a line of slope 1; see Figure 2. With these notation, we can write

$$E_{\mathcal{L}\cap\mathcal{D}_{M,\ell},\ell,s} = \left\{ \max_{|u| \le M} L_{I(u) \to (\ell/4,\ell/4)} \le \ell + 2^{2/3} \ell^{1/3} s \right\}$$

$$= \left\{ \max_{|u| \le M} L_{I_0(u) \to (\ell/4,\ell/4)} + (L_{I(u) \to (\ell/4,\ell/4)} - L_{I_0(u) \to (\ell/4,\ell/4)}) \right\}$$

$$\le \ell + 2^{2/3} \ell^{1/3} s \right\}.$$

Now we use the functional slow-decorrelation theorem, given in Theorem 2.10 below: for any $\varepsilon > 0$, the good event

$$G_{\mathcal{L},M,\ell,\varepsilon}$$

$$(2.22) = \left\{ \max_{|u| \le M} \left| L_{I(u) \to (\ell/4,\ell/4)} - L_{I_0(u) \to (\ell/4,\ell/4)} - 4m(I(u)) + 4m(I_0(u)) \right| \right.$$

$$\leq 2^{2/3} \ell^{1/3} \varepsilon \right\}$$

occurs with probability 1 as $\ell \to \infty$. Therefore, for any $\varepsilon > 0$

(2.23)
$$\lim_{M \to \infty} \lim_{\ell \to \infty} \mathbb{P}_{M}(E_{\mathcal{L} \cap \mathcal{D}_{M,\ell},\ell,s} \cap G_{\mathcal{L},M,\ell,\varepsilon}).$$

Further,

$$\mathbb{P}_{M}(E_{\mathcal{L}\cap\mathcal{D}_{M,\ell},\ell,s}\cap G_{\mathcal{L},M,\ell,\varepsilon})
= \mathbb{P}_{M}\left\{\left\{\max_{|u|\leq M} L_{I(u)\to(\ell/4,\ell/4)} \leq \ell + 2^{2/3}\ell^{1/3}s\right\} \cap G_{\mathcal{L},M,\ell,\varepsilon}\right)
\leq \mathbb{P}_{M}\left\{\left\{\max_{|u|\leq M} \frac{L_{I_{0}(u)\to(\ell/4,\ell/4)} - \ell + 4m(I(u)) - 4m(I_{0}(u))}{2^{2/3}\ell^{1/3}} \leq s + \varepsilon\right\}
\cap G_{\mathcal{L},M,\ell,\varepsilon}\right).$$

A lower bound to $\mathbb{P}_M(E_{\mathcal{L}\cap\mathcal{D}_{M,\ell},\ell,s}\cap G_{\mathcal{L},M,\ell,\varepsilon})$ is obtained by replacing ε by $-\varepsilon$ in the same way. By Lemma 2.5, \mathcal{L} converges weakly to a Brownian motion path with diffusivity constant σ^2 as $\ell \to \infty$, that is, to σB . An elementary calculation gives

(2.25)
$$\lim_{\ell \to \infty} \frac{4m(I(u)) - 4m(I_0(u))}{2^{2/3}\ell^{1/3}} = \sqrt{2}\sigma B(u).$$

Further, $\frac{L_{I_0(u)\to(\ell/4,\ell/4)}-\ell}{2^{2/3}\ell^{1/3}}$ as a stochastic process in $u\in[M,M]$ converges weakly to $\mathcal{A}_2(u)-u^2$ (with \mathcal{A}_2 being the Airy₂ process [36, 43]) (see Corollary 2.12) [alternatively, one could consider I to be the projection to the m-axis directly, with the only difference that the difference of the LPP from I(u) and from $I_0(u)$ is now a Brownian motion with a drift, exactly compensating the linear term in (2.57)]. Thus

(2.26)
$$\lim_{M \to \infty} \lim_{\ell \to \infty} (2.24) = \lim_{M \to \infty} \mathbb{P} \Big(\max_{|u| \le M} \left[\mathcal{A}_2(u) - u^2 + \sqrt{2}\sigma B(u) \right] \le s + \varepsilon \Big)$$
$$= \mathbb{P} \Big(\max_{u \in \mathbb{R}} \left[\mathcal{A}_2(u) - u^2 + \sqrt{2}\sigma B(u) \right] \le s + \varepsilon \Big),$$

where the last equality is due to the fact that distributions of the positions of the maximum of $A_2(u) - u^2/2$ and $\sqrt{2}\sigma B(u) - u^2/2$ are tight (for the Airy₂ case, see Proposition 4.4 of [21] or Proposition 2.13 in [22], while for the Brownian motion it is obvious as we can control it with a Brownian motion with a drift away from the origin; see [29–31] for explicit formulas). This, together with the analogous lower bound holds for any $\varepsilon > 0$. Thus we have shown the convergence in distribution in Theorem 2.2. The limiting distribution function in (2.7) is continuous as the Airy₂ process is locally Brownian (use inequalities (103)–(104) and the localizing bound (88) in [22]). \square

In the next theorem, we show that the LPP from $C_{M,\ell}$ is typically lower than the one from the origin, from which one can prove that the maximizer is localized to

occur in $\mathcal{D}_{M,\ell}$. The probability that this does not occur goes to zero as $M \to \infty$ as expected, since $\mathcal{C}_{M,\ell}$ stays on the right of the constant limit shape.

THEOREM 2.6. Let $C_{M,\ell}$ defined just after (2.14) and let $\mathcal{L}_{M,\ell} = \partial C_{M,\ell}$ be the boundary of it. For any fixed $s \in \mathbb{R}$ and any $M \ge 1$, there is a $\varepsilon_0 > 0$ small enough and an $\ell_0(s)$ such that

$$(2.27) \mathbb{P}(L_{\mathcal{L}_{M,\ell} \to (\ell/4,\ell/4)} < \ell + 2^{2/3} \ell^{1/3} s) > 1 - Ce^{-cM}$$

uniformly for $\ell \geq \ell_0$. The constants C and c do not depend on M and ℓ .

PROOF. Denote by

$$(2.28) \quad \mathcal{L}_{kM,\ell} = \partial \left\{ (m,n) \in \mathbb{R}^2 | n > kM(\ell/2)^{2/3}, m+n > -\frac{1}{4}k^2M^2(\ell/2)^{1/3} \right\}.$$

Symmetry and union bounds give

(2.29)
$$\mathbb{P}(L_{\mathcal{L}_{M,\ell} \to (\ell/4,\ell/4)} > \ell + 2^{2/3}\ell^{1/3}s) \\ \leq 2 \sum_{k=1}^{\varepsilon_0 \ell^{1/3}/M} \mathbb{P}(L_{\mathcal{L}_{kM,\ell} \to (\ell/4,\ell/4)} > \ell + 2^{2/3}\ell^{1/3}s).$$

In order to study the right-hand side of the above equation, recall the mapping between LPP and TASEP as given in (2.4). Since $\mathcal{L}_{kM,\ell} \to (\ell/4,\ell/4)$ is a half-line with slope -1 taking values in the second quadrant, this LPP corresponds to TASEP with an initial condition in which particles occupy every second position below a threshold and there are no particles above the threshold. The distribution function of this TASEP is given by a Fredholm determinant with an explicit kernel derived in [13]. Namely, from [13], Proposition 3, we have the formula

(2.30)
$$\mathbb{P}(x_n(t) < a) = 1 - \det(\mathbb{1} - \chi_a K_{n,t} \chi_a)_{\ell^2(\mathbb{Z})},$$

where $\chi_a(x) = \mathbb{1}_{[x < a]}$ and

$$(2.31) K_{n,t}(y_1, y_2) = \frac{1}{(2\pi i)^2} \oint_{\Gamma_0} dv \oint_{\Gamma_{-1,-1-v}} du \frac{e^{-vt} (1+v)^{y_2+n}}{v^n} \frac{e^{ut} u^n}{(1+u)^{y_1+n+1}} \times \frac{1+2v}{(u-v)(1+u+v)},$$

where $-\Gamma_0 - 1$ is contained inside $\Gamma_{-1,-1-v}$. Note that this kernel is equal to zero if $y_1 \le -2n - 1$. Indeed, in this case the only pole for u is at u = -1 - v and the integration over this simple poles leads to an integrand in v which does not have a pole at 0 anymore. To find the specific formula for this theorem, notice that by a translation of the LPP, the summand on the right-hand side of (2.29) gives

(2.32)
$$\mathbb{P}(L_{\mathcal{L}_{kM,\ell} \to (\ell/4,\ell/4)} > \ell + 2^{2/3}\ell^{1/3}s)$$

$$= \mathbb{P}(L_{\mathcal{L}_{0,0} \to (\ell/4 + (kM)(\ell/2)^{2/3} + \frac{1}{4}(kM)^{2}(\ell/2)^{1/3},\ell/4 - (kM)(\ell/2)^{2/3})}$$

$$> \ell + 2^{2/3}\ell^{1/3}s).$$

Using the TASEP and LPP mapping (2.4), we have

$$\mathbb{P}(L_{\mathcal{L}_{0,0} \to (\ell/4 + (kM)(\ell/2)^{2/3} + \frac{1}{4}(kM)^2(\ell/2)^{1/3}, \ell/4 - (kM)(\ell/2)^{2/3})} > \ell + 2^{2/3}\ell^{1/3}s)$$

$$(2.33) = \mathbb{P}\left(x_{\ell/4 - (kM)(\ell/2)^{2/3}} (\ell + 2^{2/3} \ell^{1/3} s)\right)$$

$$< 2(kM)(\ell/2)^{2/3} + \frac{1}{4} (k^2 M^2)(\ell/2)^{1/3}.$$

The above equation indicates the scalings

(2.34)
$$t = \ell + 2^{2/3} \ell^{1/3} s,$$

$$n = \ell/4 - (kM)(\ell/2)^{2/3},$$

$$y_i = 2(kM)(\ell/2)^{2/3} + \frac{1}{4} (k^2 M^2)(\ell/2)^{1/3} - 2(\ell/2)^{1/3} \xi_i$$

with $\xi_1, \xi_2 \in [0, \infty)$, where the latter condition is from the indicator function in (2.30). We define the rescaled and conjugated kernel to be

(2.35)
$$K^{\text{resc}}(\xi_1, \xi_2) = 2^{y_2 - y_1 + 1} (\ell/2)^{1/3} K_{n,t}(y_1, y_2),$$

with n and t given in (2.34).

To conclude the proof of the theorem, we need bounds on K^{resc} , which are given in Lemma 2.7 below. Set $a = 2(kM)(\ell/2)^{2/3} + \frac{1}{4}(k^2M^2)(\ell/2)^{1/3}$. Then expanding the Fredholm determinant associated to the right-hand side of (2.33) gives

(2.36)
$$\sum_{m=1}^{\infty} \frac{(-1)^{m+1}}{m!} \sum_{z_1 = -\infty}^{\infty} \cdots \sum_{z_m = -\infty}^{\infty} \prod_{i=1}^{m} \chi_a(z_i) \det \left[K_{t,n}(z_i, z_j) \right]_{1 \le i, j \le m}.$$

Now we consider the change of variable $z_i = a - 2\xi_i(\ell/2)^{1/3}$ and extend the rescaled kernel as piecewise constant so that we can write the Riemann sums as integrals. The cut-off by $\chi_a(z_i)$ corresponds to have $\xi_i \ge 0$. Thus we get

(2.37)
$$\sum_{m=1}^{\infty} \frac{(-1)^{m+1}}{m!} \int_{0}^{\infty} d\xi_{1} \cdots \int_{0}^{\infty} d\xi_{m} \det \left[K^{\text{resc}}(\xi_{i}, \xi_{j}) \right]_{1 \leq i, j \leq m}.$$

From Lemma 2.7, we factor out $e^{-\frac{1}{2}(kM)^3}e^{-2kM\xi_i}$ from the above determinant. Using Hadamard's bound in the standard way, we can conclude that (2.37) is bounded above by $Ce^{-k^3M^3/2} < Ce^{-kM/2}$. Therefore, the right-hand side of (2.29) is bounded above by

(2.38)
$$\sum_{k=1}^{\varepsilon_0 \ell^{1/3}/M} C e^{-kM/2} \le C e^{-M/2} (1 - e^{-M/2})^{-1} \le \tilde{C} e^{-cM},$$

with our choice $M \ge 1$. Since the estimate found in Lemma 2.7 is uniform, the above bound is also uniform in ℓ . \square

LEMMA 2.7. Let $s \in \mathbb{R}$ be fixed and take any $M \ge 1$. Then there exists a $\varepsilon_0 > 0$ small enough and a $\ell_0 \in (0, \infty)$ (depending only on s) such that for all $\ell \ge \ell_0$ the estimate

(2.39)
$$|K^{\text{resc}}(\xi_1, \xi_2)| \le \frac{C}{(kM)^2} e^{-\frac{1}{2}(kM)^3 - 2(kM)(\xi_2 + s)}$$

holds for all $k \in \{1, ..., \varepsilon_0 \ell^{1/3}/M\}$, for all $\xi_1, \xi_2 \ge 0$, where C > 0 is a constant which does not depend on ℓ and M.

PROOF OF LEMMA 2.7. For convenience, set $\varepsilon = \varepsilon(k, M, \ell) = kM(\ell/2)^{-1/3}$. In particular, we can choose ε_0 small enough such that $\varepsilon \le 2^{1/3} \varepsilon_0 \le 1/4$.

The proof of this result is via a steepest descent analysis. We remark that we do not deform the contours of integration to pass through the critical points. It is more convenient to deform the contours to be relatively close to the critical point giving a less optimal estimate, but this is sufficient for our purposes.

We define the contours $C_0 = \{v : |v| = 1/2 - \varepsilon\}$, $C_1 = \{u : |u+1| = 1/2\}$ and set $\Gamma_0 = C_0$, $\Gamma_{-1,-1-v} = C_1$. Also, set

(2.40)
$$g_0(v) = -4v + (1 + 2\varepsilon + \varepsilon^2/2) \log 2(1+v) - (1 - 2\varepsilon) \log v.$$

Then, with the scalings given in (2.34), we have

(2.41)
$$\log\left(\frac{e^{-vt}(2(1+v))^{y_2+n}}{v^n}\right) = \frac{\ell}{4}g_0(v) - 2\left(\frac{\ell}{2}\right)^{1/3}\xi_2\log(2(1+v)) - 2\left(\frac{\ell}{2}\right)^{1/3}sv.$$

We have a similar expression for $\log(e^{-ut}u^n/(2(1+u))^{y_1+n})$. First, notice that have for $u \in C_1$ and $v \in C_0$,

$$\left| \frac{1+2v}{(u-v)(1+u+v)} \right| \le \frac{C}{s}.$$

Next, the term depending on ξ_1 has constant absolute value for $u \in C_1$ since |1+u| is constant on C_1 and $\operatorname{Re} \log(1+u) = \log|1+u|$. Similarly, since |v| is constant on C_0 , the term depending on sv has constant absolute value. Finally, since $-\operatorname{Re} \log(1+v) = -\log|1+v|$ is maximal at $v = -1/2 + \varepsilon$, the term depending on $\xi_2 \geq 0$ is bounded by its value at $v = -1/2 + \varepsilon$. Using these properties, we

obtain, for some constant C_2 ,

$$\left| \frac{4(\frac{\ell}{2})^{1/3}}{(2\pi i)^{2}} \int_{C_{1}} du \int_{C_{0}} dv \frac{e^{-vt}(2(1+v))^{y_{2}+n}}{v^{n}} \frac{e^{ut}u^{n}}{(2(1+u))^{y_{1}+n+1}} \right| \\
\times \frac{1+2v}{(u-v)(1+u+v)} \Big| \\
\leq \frac{PC_{2}\ell^{1/3}}{\varepsilon} \int_{C_{1}} |du| \int_{C_{0}} |dv| \Big| e^{2(\ell/2)^{1/3}s(u+1/2)} \\
\times e^{\frac{\ell}{4}(g_{0}(v)-g_{0}(-1/2+\varepsilon)-g_{0}(u)+g_{0}(-1/2))} \Big|,$$

where P is the value of the integrand at $v = -1/2 + \varepsilon$ and u = -1/2:

(2.44)
$$P = \exp\left[\frac{\ell}{4}\operatorname{Re}\left(g_0\left(-\frac{1}{2} + \varepsilon\right) - g_0\left(-\frac{1}{2}\right)\right) - 2\left(\frac{\ell}{2}\right)^{1/3}(\xi_2\log(1 + 2\varepsilon) + \varepsilon s)\right].$$

Let us use the parameterizations

(2.45)
$$v = -\left(\frac{1}{2} - \varepsilon\right)e^{\mathrm{i}\theta}, \qquad u = -1 + \frac{1}{2}e^{\mathrm{i}\phi}.$$

We need to control $\operatorname{Re}(\frac{\ell}{4}(g_0(v)-g_0(-\frac{1}{2}+\varepsilon)))$ and $\operatorname{Re}(-g_0(u)+g_0(-\frac{1}{2}))$. By symmetry, it is enough to consider $\theta \in [0,\pi]$. Explicit computations gives (for $\theta \in [0,\pi]$),

(2.46)
$$\frac{d\operatorname{Re}(g_{0}(v))}{d\theta} = -4\left(\frac{1}{2} - \varepsilon\right)\sin(\theta)\left[1 - \frac{1 + 2\varepsilon + \varepsilon^{2}/2}{4|v + 1|^{2}}\right]$$
$$\leq -4\left(\frac{1}{2} - \varepsilon\right)\sin(\theta)\left[1 - \frac{1 + 2\varepsilon + \varepsilon^{2}/2}{(1 + 2\varepsilon)^{2}}\right] \leq -\varepsilon\sin(\theta),$$

where we used $0 \le \varepsilon \le 1/4$, for which $1 - \frac{1+2\varepsilon+\varepsilon^2/2}{(1+2\varepsilon)^2} \ge \varepsilon$. Thus, integrating (2.46) we obtain, for $\theta \in [0, \pi]$,

Similarly, for $\phi \in [0, \pi]$,

(2.48)
$$\frac{d\operatorname{Re}(-g_0(u))}{d\phi} = -2\sin(\phi)\left[1 - \frac{1 - 2\varepsilon}{5 - 4\cos(\phi)}\right] \le -4\varepsilon\sin(\phi),$$

which gives

(2.49)
$$\operatorname{Re}\left(-g_0(u) + g_0\left(-\frac{1}{2}\right)\right) \le -4\varepsilon\left(1 - \cos(\phi)\right) \le -\varepsilon\phi^2/2.$$

Finally, we need a bound for the term depending on s in (2.43). We have

(2.50)
$$|e^{2(\ell/2)^{1/3}s(u+1/2)}| = e^{s(\ell/2)^{1/3}2\operatorname{Re}(u+1/2)} = e^{-s(\ell/2)^{1/3}(1-\cos(\phi))}.$$

For any fixed $s \in \mathbb{R}$, we choose ℓ_0 large enough such that $|s|(\ell/2)^{1/3} \le \ell \varepsilon/2$ (this is possible since $\ell \varepsilon \ge kM\ell^{2/3}$ and $k, M \ge 1$). Using this fact together with the bounds (2.47) and (2.49) in (2.43) leads to

$$(2.51) (2.43) \le \frac{PC_3\ell^{1/3}}{\varepsilon} \int_{-\pi}^{\pi} d\theta \int_{-\pi}^{\pi} d\phi e^{-\varepsilon\ell\theta^2/4} e^{-\varepsilon\ell\phi^2} \le \frac{PC_4\ell^{1/3}}{\varepsilon^2\ell}$$

for some constants C_3 , C_4 . Replacing the value of ε into the bound gives

$$\left| K^{\text{resc}}(\xi_1, \xi_2) \right| \le \frac{CP}{(kM)^2}$$

for some constant C.

It remains to estimate P. We have that

(2.53)
$$\operatorname{Re}\left(g_0\left(-\frac{1}{2}+\varepsilon\right)-g_0\left(-\frac{1}{2}\right)\right) = -4\varepsilon + \left(1+2\varepsilon + \frac{1}{2}\varepsilon^2\right)\log(1+2\varepsilon) - (1-2\varepsilon)\log(1-2\varepsilon).$$

Provided that ε_0 is small enough, we apply a Taylor series expansion to find that

$$(2.54) \operatorname{Re}\left(g_0\left(-\frac{1}{2}+\varepsilon\right)-g_0\left(-\frac{1}{2}\right)\right)=-\frac{5}{3}\varepsilon^3+O(\varepsilon^4)\leq -\varepsilon^3,$$

which means

$$(2.55) \qquad \frac{\ell}{4}\operatorname{Re}\left(g_0\left(-\frac{1}{2}+\varepsilon\right)-g_0\left(-\frac{1}{2}\right)\right) \le -\frac{1}{2}(kM)^3.$$

We also have

(2.56)
$$2\left(\frac{\ell}{2}\right)^{1/3} (\xi_2 \log(1+2\varepsilon) + \varepsilon s) = 2kM(2\xi_2(1+O(\varepsilon_0\ell^{-1/3})) + s).$$

For
$$\ell$$
 large enough, $1 + O(\varepsilon_0 \ell^{-1/3}) \ge 1/2$, and thus $P \le e^{-\frac{1}{2}(kM)^3 - 2(kM)(\xi_2 + s)}$.

Below we prove the missing ingredients in the proof of Theorem 2.2, in particular the functional slow-decorrelation result (Theorem 2.10). This result is the analogue of Theorem 2.15 of [22] for the case of geometric random variables. In the proof, one needs tightness (the analogue of Lemma 5.3 of [35] for the geometric case). Fortunately, for the case of exponential random variables, this result was obtained with soft arguments in [16].

PROPOSITION 2.8 (Compare with Theorem 4 of [16]). Consider the LPP from the horizontal line $\{(m, n) \in \mathbb{Z}^2 | n = 0\}$, and rescale it as

$$(2.57) \quad L_{\ell}^{\operatorname{res},h}(u) := \frac{L_{(-2u(\ell/2)^{2/3},0) \to (\ell/4,\ell/4)} - (\ell + 4u(\ell/2)^{2/3} - 2^{2/3}u^2\ell^{1/3})}{2^{2/3}\ell^{1/3}},$$

for $u \in \mathbb{R}$ with $2u(\ell/2)^{2/3} \in \mathbb{Z}$ and linearly interpolate for the other values of u. Then, for any given M > 0, the collection $\{L_{\ell}^{\mathrm{res},h}\}$ is tight in the space of continuous functions of [-M,M], $\mathcal{C}([-M,M])$. Furthermore, $L_{\ell}^{\mathrm{res},h}$ as a stochastic process in $u \in [M,M]$ converges weakly to the Airy₂ process.

PROOF. Tightness of $L_\ell^{\mathrm{res},h}$ was already shown in Theorem 4 of [16] with a soft argument that uses a comparison with the stationary case. The basic idea is to compare, for fixed n, the increments of $m\mapsto L_{(0,0)\to(m,n)}$ with the same increment for stationary initial conditions with densities $\rho^\pm=1/2\pm\kappa n^{-1/3}$. On some events with high probability (going to 1 as $\kappa\to\infty$), one has an explicit upper (resp., lower) bounds of $L_{(0,0)\to(m+x,n)}-L_{(0,0)\to(m,n)}$ in terms of increments of the stationary case with density ρ^+ (resp., ρ^-). The increments of the latter are easy to control since they are sums of independent $\exp(\rho^\pm)$ random variables. In the [16] paper, the statement is written in the space of càdlàg functions. The reason is that the detailed proof is given only for a related model (the Hammersley process/LPP in Poisson points) in which càdlàg is the natural way of describing. However, by inspecting the bounds used in the proof, one sees that these are strong enough to get tightness in the space of continuous functions as well.

The convergence of finite dimensional distributions for this exponential waiting times and along the horizontal line is a special case of [14] (or can be obtained from the finite-dimensional distributions along other lines using slow-decorrelation [20]; see [5] for an application of this technique). These two ingredients imply weak convergence [9]. \Box

REMARK 2.9. For geometric random variables this statement was shown in Theorem 1.2 in [35], which is obtained by controlling the modulus of continuity (Lemma 5.3 in [35]) together with the convergence of the finite-dimensional distributions.

We are ready to prove the functional slow-decorrelation theorem. This is the analogue of Theorem 2.15 of [22], which holds for geometric random variables, specialized to our setting.

THEOREM 2.10. Let \mathcal{L} be any down-right path traversing $\mathcal{D}_{M,\ell}$ between the two sides of $\mathcal{D}_{M,\ell}$ with $|m-n|=2M(\ell/2)^{2/3}$ (as in Figure 2). For $I_0(u)=u(\ell/2)^{2/3}(1,-1)$, let I(u) be the point in \mathcal{L} whose orthogonal projection along (1,1) is $I_0(u)$. Denote by $\mu((\ell_1,\ell_2))=(\sqrt{\ell_1}+\sqrt{\ell_2})^2$ to be the limit shape approximation of $L_{(0,0)\to(\ell_1,\ell_2)}$. Then consider the rescaled LPP processes from the

anti-diagonal, $L^{res,ad}$, and from the line \mathcal{L} , $L^{res,\mathcal{L}}$ (with linear interpolation as in *Proposition 2.8*). Define

(2.58)
$$L_{\ell}^{\text{res},\text{ad}}(u) := \frac{L_{I_0(u) \to (\ell/4,\ell/4)} - \mu((\ell/4,\ell/4) - I_0(u))}{2^{2/3}\ell^{1/3}},$$

$$L_{\ell}^{\text{res},\mathcal{L}}(u) := \frac{L_{I(u) \to (\ell/4,\ell/4)} - \mu((\ell/4,\ell/4) - I(u))}{2^{2/3}\ell^{1/3}}.$$

Then $L_{\ell}^{res,ad} - L_{\ell}^{res,\mathcal{L}}$ converges in probability to 0 in $\mathcal{C}([-M,M])$ as $\ell \to \infty$. Explicitly, there are $\varepsilon, \delta > 0$ and a ℓ_0 , such that for all $\ell \geq \ell_0$,

(2.59)
$$\mathbb{P}\left(\max_{|u| < M} \left| L_{\ell}^{\text{res}, \text{ad}}(u) - L_{\ell}^{\text{res}, \mathcal{L}}(u) \right| \ge \delta\right) < \varepsilon.$$

In the proof, we use known results for the point-to-point LPP with exponential random variables, which we recall here.

PROPOSITION 2.11. For $\eta \in (0, \infty)$ define the rescaled random variable

(2.60)
$$L_{\ell}^{\text{res}} := \frac{L_{(0,0) \to (\eta\ell,\ell)} - \mu}{\sigma \ell^{1/3}},$$

with
$$\mu = (\sqrt{\eta \ell} + \sqrt{\ell})^2$$
, $\sigma = \eta^{-1/6} (1 + \sqrt{\eta})^{4/3}$.
(a) Limit law

(2.61)
$$\lim_{\ell \to \infty} \mathbb{P}(L_{\ell}^{\text{res}} \le s) = F_{\text{GUE}}(s),$$

with F_{GUE} the GUE Tracy-Widom distribution function.

(b) Bound on upper tail: there exist constants s_0 , ℓ_0 , C, c such that

$$(2.62) \mathbb{P}(L_{\ell}^{\text{res}} \ge s) \le Ce^{-cs}$$

for all $\ell \geq \ell_0$ and $s \geq s_0$.

(c) Bound on lower tail: there exists constants s_0 , ℓ_0 , C, c such that

$$(2.63) \mathbb{P}(L_{\ell}^{\text{res}} \le s) \le Ce^{-c|s|^{3/2}}$$

for all $\ell \geq \ell_0$ and $s \leq -s_0$.

(a) was proven in Theorem 1.6 of [34]. Using the relation with the Laguerre ensemble of random matrices (Proposition 6.1 of [3]), or to TASEP described above, the distribution is given by a Fredholm determinant. An exponential decay of its kernel leads directly to (b); see, for example, Proposition 4.2 of [24] or Lemma 1 of [6] for an explicit statement. (c) was proven in [6] [Proposition 3 together with (56)]. In the present language, it is reported in Proposition 4.3 of [24] as well.

PROOF OF THEOREM 2.10. The proof is similar to the one of Theorem 2.15 of [22], except that this time tightness is known on a horizontal slice of \mathbb{Z}^2 (see

Proposition 2.8). To prove (2.59), it is enough to prove it for $L_{\ell}^{{\rm res},h}$ instead of $L_{\ell}^{{\rm res},{\rm ad}}$. Indeed, the anti-diagonal satisfies the requirements for ${\cal L}$ and one uses the triangle inequality

(2.64)
$$\begin{aligned} \left| L_{\ell}^{\text{res,ad}}(u) - L_{\ell}^{\text{res},\mathcal{L}}(u) \right| \\ &\leq \left| L_{\ell}^{\text{res,h}}(u) - L_{\ell}^{\text{res,ad}}(u) \right| + \left| L_{\ell}^{\text{res,h}}(u) - L_{\ell}^{\text{res},\mathcal{L}}(u) \right|. \end{aligned}$$

Thus we need to show

(2.65)
$$\mathbb{P}\left(\max_{|u| < M} \left| L_{\ell}^{\operatorname{res},h}(u) - L_{\ell}^{\operatorname{res},\mathcal{L}}(u) \right| \ge \delta \right) < \varepsilon.$$

Let us consider two horizontal lines that "enclose" the set $\mathcal{D}_{M,\ell}$; see Figure 2. We choose the lines parameterized by

$$(2.66) I_{\pm}(u) = -2u(\ell/2)^{2/3}(1,0) \pm 2M(\ell/2)^{2/3}(1,1), |u| \le M,$$

and define $L_{\ell}^{\text{res},\pm}(u)$ as in (2.58) with $I_0(u)$ replaced by $I_{\pm}(u)$. To prove (2.65), we use the inequalities

$$\mathbb{P}\left(\max_{|u| \leq M} L_{\ell}^{\operatorname{res},h}(u) - L_{\ell}^{\operatorname{res},\mathcal{L}}(u) \geq \delta\right) \\
\leq \mathbb{P}\left(\max_{|u| \leq M} L_{\ell}^{\operatorname{res},h}(u) - L_{\ell}^{\operatorname{res},+}(u) \geq \delta/2\right) \\
+ \mathbb{P}\left(\max_{|u| \leq M} L_{\ell}^{\operatorname{res},+}(u) - L_{\ell}^{\operatorname{res},\mathcal{L}}(u) \geq \delta/2\right)$$

and similarly

$$\mathbb{P}\left(\max_{|u| \leq M} L_{\ell}^{\text{res}, \mathcal{L}}(u) - L_{\ell}^{\text{res}, h}(u) \geq \delta\right) \\
\leq \mathbb{P}\left(\max_{|u| \leq M} L_{\ell}^{\text{res}, \mathcal{L}}(u) - L_{\ell}^{\text{res}, -}(u) \geq \delta/2\right) \\
+ \mathbb{P}\left(\max_{|u| \leq M} L_{\ell}^{\text{res}, -}(u) - L_{\ell}^{\text{res}, h}(u) \geq \delta/2\right).$$

Below we consider only (2.67) as (2.68) is threaded in a similar way. First, we prove the following: for any ε , $\delta > 0$, there exists a ℓ_0 (depending on M only) such that for all $\ell \ge \ell_0$,

$$(2.69) \mathbb{P}\Big(\max_{|u| < M} \left| L_{\ell}^{\mathrm{res},+}(u) - L_{\ell}^{\mathrm{res},h}(u) \right| \ge \delta/2\Big) < \varepsilon/2.$$

First of all, notice that tightness of $L_{\ell}^{\mathrm{res},h}$ implies also tightness of $L_{\ell}^{\mathrm{res},\pm}$ as they are essentially the same process:

$$(2.70) L_{\ell}^{\text{res},+}(u) = \left(1 + 4M(\ell/2)^{-1/3}\right)^{-1/3} L_{\ell-8M(\ell/2)^{2/3}}^{\text{res},h} \left(u + \mathcal{O}(\ell^{-1/3})\right).$$

Thus, for M, ε , δ given above, there exists constants δ_1 , ℓ_1 such that for all $\ell \ge \ell_1$,

$$(2.71) \mathbb{P}\Big(\max_{|u_1|,|u_2| \le M,|u_1-u_2| \le \delta_1} \left| L_{\ell}^{\text{res},*}(u_1) - L_{\ell}^{\text{res},*}(u_2) \right| \ge \delta/6\Big) < \varepsilon/6,$$

where $* \in \{+, h\}$. Let us define $u_j = j\delta_1$ with $j \in \mathbb{Z}$ satisfying $u_j \in [-M, M]$. Since the number of j's is finite, from the usual slow-decorrelation result (Theorem 2.1 of [20]), there exists some constant ℓ_2 (depending on $\varepsilon, \delta, \delta_1$) such that for all $\ell \ge \ell_2$,

$$(2.72) \mathbb{P}\left(\max_{j:|u_j|\leq M} \left| L_{\ell}^{\text{res},+}(u_j) - L_{\ell}^{\text{res},h}(u_j) \right| \geq \delta/6\right) < \varepsilon/6.$$

For a given $u \in [-M, M]$, choose a j such that $|u_j - u| \le \delta_1$. Then

$$|L_{\ell}^{\text{res},+}(u) - L_{\ell}^{\text{res},h}(u)|$$

$$\leq |L_{\ell}^{\text{res},+}(u) - L_{\ell}^{\text{res},+}(u_{j})| + |L_{\ell}^{\text{res},+}(u_{j}) - L_{\ell}^{\text{res},h}(u_{j})|$$

$$+ |L_{\ell}^{\text{res},h}(u_{j}) - L_{\ell}^{\text{res},h}(u)|,$$

which, together with (2.71) and (2.72), implies (2.69) as claimed.

Finally, we prove: for any ε , $\delta > 0$, there exists a ℓ_0 (depending on M only) such that for all $\ell \ge \ell_0$,

(2.74)
$$\mathbb{P}\left(\max_{|u| < M} L_{\ell}^{\text{res},+}(u) - L_{\ell}^{\text{res},\mathcal{L}}(u) \ge \delta/2\right) < \varepsilon/2.$$

Since the rescaled LPP are defined by linear interpolation between lattice-points, the maximum in (2.74) is effectively only on $\mathcal{O}(\ell^{2/3})$ number of points, and thus it is enough to have a bound on $\mathbb{P}(L_{\ell}^{\mathrm{res},+}(u)-L_{\ell}^{\mathrm{res},\mathcal{L}}(u)\geq\delta/2)$, which multiplied by $\ell^{2/3}$ goes to 0 as $\ell\to\infty$.

Without rescaling, since the maximizers from I(u) to $(\ell/4, \ell/4)$ can pass by $I_+(u)$ [and will pass close to it since $I_+(u)$ is essentially on the characteristic line between I(u) and $(\ell/4, \ell/4)$], we have

$$(2.75) L_{I(u)\to(\ell/4,\ell/4)} \ge L_{I(u)\to I_+(u)} + L_{I_+(u)\to(\ell/4,\ell/4)}.$$

A simple algebraic computation shows that

$$(2.76) \ \mu((\ell/4,\ell/4) - I(u)) = \mu((\ell/4,\ell/4) - I_{+}(u)) + \mu(I_{+}(u) - I(u)) + \mathcal{O}(1),$$

where the $\mathcal{O}(1)$ term is independent of ℓ (and bounded uniformly for $|u| \leq M$). Thus (2.75) holds also in the rescaled version up to a correction $\mathcal{O}(\ell^{-1/3})$:

$$(2.77) \quad L_{\ell}^{\text{res},+}(u) - L_{\ell}^{\text{res},\mathcal{L}}(u) \le -\frac{L_{I(u)\to I_{+}(u)} - \mu(I_{+}(u) - I(u))}{2^{2/3}\ell^{1/3}} + \mathcal{O}(\ell^{-1/3}).$$

With the choice of $I_+(u)$, $I_+(u) - I(u) = \mathcal{O}(\ell^{2/3})$, and thus by Proposition 2.11, we have that $\frac{L_{I(u) \to I_+(u)} - \mu(I_+(u) - I(u))}{\sigma \ell^{2/9}}$ converges to a nondegenerate random variable. Since, however, we divide by $\ell^{1/3} \gg \ell^{2/9}$, the right-hand side of (2.77) will

converge to 0. Take ℓ large enough such that the error term $\mathcal{O}(\ell^{-1/3})$ is bounded by $\delta/4$. Then

(2.78)
$$\mathbb{P}(L_{\ell}^{\text{res},+}(u) - L_{\ell}^{\text{res},\mathcal{L}}(u) \ge \delta/2)$$

$$\leq \mathbb{P}\left(\frac{L_{I(u) \to I_{+}(u)} - \mu(I_{+}(u) - I(u))}{2^{2/3}\ell^{1/3}} \le -\delta/4\right)$$

$$= \mathbb{P}\left(\frac{L_{I(u) \to I_{+}(u)} - \mu(I_{+}(u) - I(u))}{2^{2/3}\ell^{2/9}} \le -\delta\ell^{1/9}/4\right)$$

$$\leq Ce^{-c(\delta)\ell^{1/6}},$$

where the last inequality comes from Proposition 2.11(c). Thus we have obtained the required bound to prove (2.74), which was the last piece in the proof of Theorem 2.10. \Box

COROLLARY 2.12. Consider the LPP from $\{(m,n) \in \mathbb{Z}^2 | n+m=0 \}$, the anti-diagonal, and rescale it as

$$(2.79) L_{\ell}^{\text{res,ad}}(u) := \frac{L_{(u(\ell/2)^{2/3}, -u(\ell/2)^{2/3}) \to (\ell/4, \ell/4)} - (\ell - 2^{2/3}u^2\ell^{1/3})}{2^{2/3}\ell^{1/3}},$$

for $u \in \mathbb{R}$ with $u(\ell/2)^{2/3} \in \mathbb{Z}$ and linearly interpolate for the other values of u. Then, for any given M > 0, the collection $\{L_{\ell}^{res}\}$ is tight in the space of continuous functions of [-M, M]. Furthermore, L_{ℓ}^{res} as a stochastic process in $u \in [M, M]$ converges weakly to the Airy₂ process.

PROOF. This follows from Theorem 2.8 and Theorem 2.10, since in the latter we can take \mathcal{L} to be the anti-diagonal as well. \square

3. Monte Carlo simulations. Let us recall the variational formula obtained in Theorem 2.2,

(3.1)
$$F^{(\sigma)}(s) := \mathbb{P}\Big(\max_{u \in \mathbb{R}} \left[\sqrt{2}\sigma B(u) + \mathcal{A}_2(u) - u^2\right] \le s\Big).$$

While this defines the limit distribution, it seems to be difficult to either deduce more explicit expressions or to run numerical evaluations. To visualize our result, we therefore return to the TASEP. The TASEP is particularly convenient as it is accessible by Monte Carlo simulations.

The TASEP exhibits well-known finite-time corrections. In particular, although the shape of the distribution is accurate even for relatively small times, one generically observes a shift, which is due to the slow $t^{-1/3}$ convergence of the first moment [23, 49, 50, 52]. The speed of convergence of the variance is $t^{-2/3}$. Therefore, in order to minimize the errors due to finite-time corrections, we extrapolate numerically the large time first and second cumulants and scale the numerical data

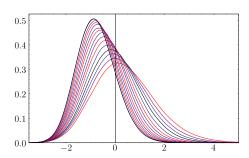


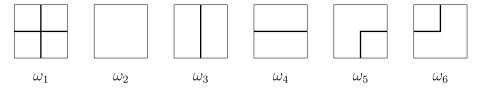
FIG. 3. Probability densities of $F^{(\sigma)}(s)$ with $\sigma = \sqrt{\alpha/(1-\alpha)}$ from TASEP simulation until time $t_{max} = 10^3$ and 10^6 runs. The different plots corresponds to the values $\alpha = 0, 0.05, 0.1, 0.15, 0.20, 0.25, 0.3, 0.35, 0.4, 0.45, 0.5, 0.54, 0.58, 0.62. The left-most black line is the exact rescaled GOE distribution (<math>\sigma = 0$), which overlaps with $\alpha = 0$ from the simulations. The black line in the middle is the stationary case ($\sigma = 1$).

to match the limiting first two cumulants. This procedure gives good results for the special case $\sigma=0$ and $\sigma=1$ for which the cumulants are known analytically as well.

In Figure 3, we show the probability densities obtained by the Monte Carlo simulations for a subset of values of the α given in Table 1.

When performing a simulation or even a real experiment as in [49, 50, 52], the quantities often measured are not necessarily the probability density function, rather only the first four cumulants. For potential comparison with future numerical and experimental results, we provide below the cumulants obtained through Monte Carlo simulations of TASEP; see Table 1. The values for $\sigma=0$ and $\sigma=1$ are known and they give an indication for the precision of the numerical simulation.

4. The semi-infinite six-vertex model at its conical (KPZ) point. The planar six-vertex model can be viewed as a statistical mechanics model of interacting up-right lattice paths. Paths may touch, but they do not cross. The weight of such a collection of paths is defined by the product of the local weights, which in the canonical labeling are given by



Much studied is the infinite volume limit with periodic boundary conditions. This results in a translation-invariant Gibbs measure, which might not be extremal, thereby possibly allowing for either ferro- or anti-ferroelectric ordering. A second popular choice are domain wall boundary conditions. For a given lattice square, all paths enter at the left edge and exit at the upper edge. There are no paths at

TABLE 1

Table of cumulants obtained numerically by extrapolating the data. The bold numbers are the exactly known numbers. The higher the degree of the cumulant, the lower is the reliability on the numerical extrapolation. The empirical extrapolations are:

 $\kappa_1(\sigma) = -0.74795 - 0.96976\sigma + 1.7217\sigma^{4/3}, \kappa_2(\sigma) = 0.64268 + 0.0068163\sigma + 0.50202\sigma^{8/3}, \kappa_3(\sigma) = 0.15631 - 0.049956\sigma + 0.32731\sigma^4$ and $\kappa_4(\sigma) = 0.059476 + 0.012039\sigma + 0.28315\sigma^{16/3}$ (the decimals are not though to be all significative)

α	σ	$\kappa_1 = Mean$	$\kappa_2 = \text{Variance}$	$\kappa_3 = 3$ rd cumulant	$\kappa_4 = 4$ th cumulant
0	0	-0.760	0.638	0.149	0.067
0	0	-0.763	0.639	0.150	0.066
0.05	0.229	-0.710	0.653	0.146	0.065
0.10	0.333	-0.662	0.674	0.147	0.063
0.15	0.42	-0.609	0.698	0.15	0.068
0.20	0.5	-0.546	0.729	0.156	0.068
0.25	0.577	-0.484	0.765	0.169	0.077
0.30	0.655	-0.406	0.808	0.183	0.088
0.35	0.734	-0.325	0.871	0.213	0.11
0.40	0.816	-0.233	0.938	0.261	0.17
0.42	0.851	-0.189	0.973	0.283	0.19
0.44	0.886	-0.15	1.01	0.312	0.22
0.45	0.905	-0.125	1.03	0.328	0.23
0.46	0.923	-0.101	1.05	0.348	0.27
0.48	0.961	-0.051	1.10	0.389	0.31
0.5	1	0	1.150	0.444	0.383
0.50	1	0.002	1.15	0.430	0.36
0.52	1.04	0.056	1.21	0.487	0.43
0.54	1.08	0.115	1.27	0.552	0.51
0.56	1.13	0.181	1.34	0.632	0.63
0.58	1.18	0.247	1.42	0.721	0.73
0.60	1.22	0.326	1.51	0.836	0.92
0.62	1.28	0.407	1.62	0.969	1.1
0.64	1.33	0.494	1.73	1.12	1.3
0.70	1.53	0.822	2.23	1.87	2.7
0.80	2	1.72	3.93	5.49	11.7
0.90	3	3.91	10.5	28.1	102

the right and lower edge. If paths are interpreted as level lines of a surface over the two-dimensional lattice, then domain wall boundary conditions correspond to a surface boundary which varies on the macroscopic scale. Thus an arctic circle phenomenon is expected [17–19]. In fact, on its free fermion line the six-vertex model with domain wall boundary conditions is equivalent to the domino tiling of a lattice square rotated by $\pi/4$ [25], also known as Aztec diamond, which is well studied [33, 36, 56].

In our context, the natural geometry is a semi-infinite lattice. For Ising-type models, the influence of boundary fields has been widely studied [28], in particular

close to criticality. We are not aware of corresponding investigations for the six-vertex model. So far, the results to be described hold only on the stochastic line, which is defined by

(4.1)
$$\vec{\omega} = (1, 1, q, p, 1 - q, 1 - p), \quad 0 \le p, q \le 1.$$

This choice is known as the conical point of the six-vertex model [15]. The name has its origin from studying the free energy, which depends on $\vec{\omega}$ only through four independent parameters. Using the anti-ferroelectric picture, one fixes two temperature-like parameters with $\Delta = (p+q)/(2pq) > 1$ and considers the free energy as a function of the horizontal and vertical electric fields. The free energy has exactly two points satisfying (4.1) and a conical tip close to such point. The Gibbs measure at the tip exhibits KPZ type fluctuations.

The semi-infinite lattice is obtained by cutting along the anti-diagonal at which boundary conditions are imposed. The Gibbs measure of the semi-infinite lattice is then obtained through the diagonal transfer matrix, which in fact is a Markov chain. We introduce the occupation variables $\eta_{j,t} \in \{0,1\}$, with 0 in case there is no path at the edge and 1 in case a path is crossing the edge. We use $j \in \mathbb{Z}$ as the spatial index and $t \in \mathbb{Z}$ as the temporal index. At two neighboring sites, j, j+1, the allowed states are 00, 10, 01, 11. They are updated according to the transition matrix

(4.2)
$$T^{j,j+1} = \begin{pmatrix} 1 & 0 & 0 & 0 \\ 0 & 1-p & p & 0 \\ 0 & q & 1-q & 0 \\ 0 & 0 & 0 & 1 \end{pmatrix}.$$

The updates of the evenly blocked lattice, ... (01)(23) ..., and the oddly blocked lattice, ... (12)(34) ..., are alternate. Thus, the two step transition probability, T, is defined by

(4.3)
$$T = T_{e}T_{o}, \qquad T_{e} = \bigotimes_{j \in \mathbb{Z}} T^{2j,2j+1}, \qquad T_{o} = \bigotimes_{j \in \mathbb{Z}} T^{2j-1,2j},$$

all acting on $\{0, 1\}^{\mathbb{Z}}$.

Let us consider the alternating product measure $\mu_{(a,b)} = \cdots \otimes \mu_e \otimes \mu_o \otimes ...$, setting $\mu_e(1) = a$, $\mu_o(1) = b$ (say with μ_e on even and μ_o on odd sites). If

$$(4.4) (1-q)(1-b)a = (1-p)b(1-a),$$

then, denoting by τ the lattice shift,

(4.5)
$$\mu_{(a,b)}T_* = \mu_{(a,b)} \circ \tau, \quad \text{with } * \in \{e, o\}.$$

Hence T has a one-parameter family of stationary measures $\mu_{(a^*,b^*)}$, a^* , b^* solution of (4.4). Thereby we arrive at the Markov chain $\eta_{j,t}$, stationary in both j and t. By construction, this is an extremal Gibbs measure of the six-vertex model with vertex weights (4.1). An alternative construction is explained in [1]. The density-

current relation, $j(\rho)$, of this process is the solution to

(4.6)
$$j^2 + ((2-p-q)/(q-p))j + \rho(1-\rho) = 0.$$

Small perturbations travel with velocity $v = j'(\rho)$. The two-point function $S(j,t) = \mathbb{E}(\eta_{j,t}\eta_{0,0}) - \mathbb{E}(\eta_{j,t})\mathbb{E}(\eta_{0,0})$, decays exponentially except along the special line $\{j = vt\}$. At distance of order $t^{2/3}$ to this line, according to KPZ scaling theory [38] (we use the normalisation as in (12) of [51]) one has the scaling form

(4.7)
$$S(j,t) \simeq A(\Gamma t)^{-2/3} f_{\text{KPZ}}((\Gamma t)^{-2/3} (j-vt))$$

with $\Gamma = \frac{1}{2}A^2|j''(\rho)|$, where A is the wandering coefficient in the stationary case. In particular, S(j,t) decays as $t^{-2/3}$ along $\{j=vt\}$.

If the boundary field $\eta_{j,0}$ satisfies a central limit theorem as in (2.6), then our theory predicts a scaling behavior identical to (4.7), except that f_{KPZ} has to be replaced by a different scaling function. In fact, at stationarity, this scaling function is related to the variance of the random variable on the right-hand side of (2.9); see Proposition 4.1 in [42].

To test our predictions, we consider the boundary fields $\mu_{(a,b)}$ with general $0 \le a, b \le 1$. Then Assumption 2.1 holds with

(4.8)
$$\sigma^2 = \frac{1}{4\gamma} (a(1-a) + b(1-b))$$
 and $\gamma = \frac{1}{4} (a^*(1-a^*) + b^*(1-b^*)).$

For the simulation, we set $\mathbb{E}(\eta_{j,0}) + \mathbb{E}(\eta_{j+1,0}) = 2\rho = 1$, which implies v = 0 and a + b = 1, and thus $\sigma^2 = a(1 - a)/(2\gamma)$. In addition imposing stationarity, the unique solution of (4.4) in [0, 1] is $a = a^* = a_{\text{BR}}$ given by

(4.9)
$$a_{\rm BR} = \frac{1 - q - \sqrt{(1 - p)(1 - q)}}{p - q}.$$

Let us denote by J(t) the current at the origin summed over the time span [0, t]. At density $\rho = 1/2$, for the scaling coefficient Γ we have to set $a = a_{\rm BR}$ and a computation gives $|\mathbf{j}''(\rho)| = |p-q|/\sqrt{(1-p)(1-q)}$. The stationary current is given by $\mathbf{j} = a_{\rm BR}(1-a_{\rm BR})(p-q)/2 = a_{\rm BR}-1/2$. Thus, by the KPZ scaling theory, we expect that

(4.10)
$$\lim_{t \to \infty} \mathbb{P}\left(\frac{J(t) - jt}{-(\Gamma t)^{1/3}} \le s\right) = F^{(\sigma)}(s),$$

where the values of a and b for generic σ are

(4.11)
$$a = \frac{1}{2} (1 - \sqrt{1 - 4\sigma^2 a_{BR} (1 - a_{BR})}),$$

$$b = 1 - a = \frac{1}{2} (1 + \sqrt{1 - 4\sigma^2 a_{BR} (1 - a_{BR})}),$$

since (4.8) has to be satisfied and for $\sigma = 1$ also (4.4). By varying a, we realize the family of universal distributions $F^{(\sigma)}$ with $\sigma \in [0, \sigma_{\text{max}}]$, where $\sigma_{\text{max}}^2 = (4a_{\text{BR}}(1 - a_{\text{BR}}))^{-1} > 1$. The theoretical prediction (4.10) is checked for

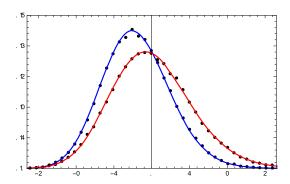


FIG. 4. Illustration of the universality: for $\sigma^2 = \alpha/(1-\alpha)$ with $\alpha = 0.3$ (blue) and the stationary benchmark $\alpha = 0.5$ (red), the dots are the probabilities for the current fluctuations of the stochastic six-vertex model. Here, we choose generic values, p = 0.6, q = 0.2 and particle density $\rho = 1/2$. The data are scaled according to KPZ scaling theory. We also considered the first order correction (known to generically decay as $t^{-1/3}$ [23, 49, 50, 52]), which however resulted only in minimal shifts (0.011 resp., 0.005). The solid line is the result of TASEP simulation for the same value of σ . The number of Monte Carlo runs is 10^5 .

a generic value of (p,q) and two values of the diffusion coefficient σ , namely $\sigma^2 = 3/7$ and the stationary case. The numerical agreement is very precise as illustrated in Figures 4 and 5.

APPENDIX: APPROXIMATE DISTRIBUTION FOR LARGE σ

Since the evaluation of the variational process is difficult, we present an approximate form of (3.1), which is then compared to Monte Carlo results. For large values of σ , the fluctuations of the initial Brownian motion should be more important than those from the Airy₂ process. A first approximation to (3.1) is to replace the $\mathcal{A}_2(u)$ just by $\mathcal{A}_2(0)$. In this case, the distribution function can be computed analytically. Indeed,

(A.1)
$$F_{\text{appr}}^{(\sigma)}(s) := \mathbb{P}\left(\mathcal{A}_2(0) + \max_{u \in \mathbb{R}} \left[\sqrt{2}\sigma B(u) - u^2\right] \le s\right)$$

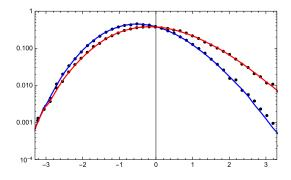


FIG. 5. Logarithmic plot of the probability densities of Figure 4.

Since $\mathcal{A}_2(0)$ and $\max_{u \in \mathbb{R}} [\sqrt{2}\sigma B(u) - u^2]$ are independent random variables, $F_{\text{appr}}^{(\sigma)}$ is the convolution of their distributions. We know that $\mathbb{P}(\mathcal{A}_2(0) \leq s) = F_{\text{GUE}}(s)$. The distribution function for $\max_{u \in \mathbb{R}} [\sqrt{2}\sigma B(u) - u^2]$ has been derived by Groene-boom [30]; see also his more recent paper [31] describing a numerical evaluation. We denote by $F_{\text{Gr},c}$ to be the Groeneboom distribution defined by

(A.2)
$$F_{Gr,c}(s) := \mathbb{P}\left(\max_{v \in \mathbb{R}} \left[B(v) - cv^2\right] \le s\right).$$

Then

$$(A.3) \qquad \mathbb{P}\left(\max_{u \in \mathbb{R}} \left[\sqrt{2}\sigma B(u) - u^2\right] \le s\right) = F_{Gr, 1/\sqrt{2}}\left(\frac{s}{\sqrt{2}\sigma^{4/3}}\right) =: F_{Gr}^{(\sigma)}(s).$$

As a consequence,

(A.4)
$$F_{\text{appr}}^{(\sigma)}(s) = \int_{\mathbb{R}} dx F_{\text{GUE}}'(x) F_{\text{Gr}}^{(\sigma)}(s-x).$$

The approximation $F_{\text{appr}}^{(\sigma)}(s)$ of $F^{(\sigma)}(s)$ will not be very accurate for small values of s, since these corresponds to the realizations of B and A_2 which are small around u=0, and in that case asking that only B is small is not quite the same as B and A_2 small. However, for larger values of s, the approximation should improve, because the events leading to large maximums are due to large values of B and A_2 . Since A_2 is stationary, these events should be dominated by large fluctuations of the Brownian motion.

A simplifying feature is that $F_{\rm appr}^{(\sigma)}$ is the distribution of a sum of two independent random variables, their cumulants are just the sums of their cumulants. Furthermore, if we denote by $\kappa^{(n)}$, the nth cumulant of $F_{\rm Gr,1/\sqrt{2}}$, then the nth cumulant of $F_{\rm Gr}^{(\sigma)}$ is given by $2^{n/2}\sigma^{4n/3}\kappa^{(n)}$. The relevant cumulants are reported in Table 2.

After running TASEP simulations for a few values of σ , surprisingly the probability density plots of $F_{\text{appr}}^{(\sigma)}$ and $F^{(\sigma)}$ are already quite close even for fairly small values of σ . In Figures 6 and 7, we plot the probability densities of $F^{(\sigma)}(s)$ obtained from TASEP simulations and the approximation $F_{\text{appr}}^{(\sigma)}(s)$. In order to obtain

Table of the first four cumulants for a few distributions

Distribution	Mean	Variance	3rd cumulant	4th cumulant
$F_{ m GUE}$	-1.77108	0.8132	0.164	0.109
F_{GUE} $F^{(0)}(\cdot) = \tilde{F}_{\text{GOE}}(2^{2/3} \cdot)$	-0.76007	0.6381	0.149	0.067
$F^{(1)} = F_{\rm BR}$	0	1.1504	0.444	0.383
$F_{\text{Gr},1/\sqrt{2}}$	0.8875	0.2646	0.128	0.080

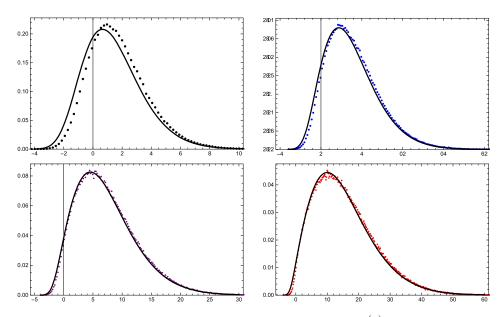


FIG. 6. Comparison between the probability densities of $F^{(\sigma)}(s)$ and $F^{(\sigma)}_{appr}(s)$: top-left is $\sigma=2.0$, top-right is $\sigma=3.0$, bottom-left is $\sigma=4.36$ and bottom-right is $\sigma=7.0$. The simulation for $\sigma=2.0$ uses maximal time $t_{max}=2000$, while the other $t_{max}=3000$. The number of runs are 5×10^5 for each case.

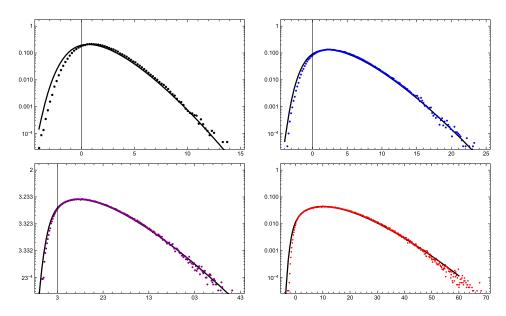


FIG. 7. Logarithmic plots of the probability densities of Figure 6.

the probability density of $F_{\rm appr}^{(\sigma)}(s)$, we first use the formula of [31] to derive a table of values for the density of the Groeneboom distribution $F_{{\rm Gr},1/\sqrt{2}}$ with values in [0, 20] taking values every 10^{-3} , and then we numerically compute the convolution of the rescaled Groeneboom density with the GUE density.

Acknowledgements. The authors are grateful for discussions with Ivan Corwin and Kazumasa Takeuchi. This work started when two of us visited in early 2016 the Kavli Institute of Theoretical Physics at University of California, Santa Barbara.

REFERENCES

- [1] AGGARWAL, A. (2016). Current fluctuations of the stationary asep and six-vertex model. Available at arXiv:1608.04726.
- [2] AMIR, G., CORWIN, I. and QUASTEL, J. (2011). Probability distribution of the free energy of the continuum directed random polymer in 1 + 1 dimensions. *Comm. Pure Appl. Math.* 64 466–537. MR2796514
- [3] BAIK, J., BEN AROUS, G. and PÉCHÉ, S. (2005). Phase transition of the largest eigenvalue for nonnull complex sample covariance matrices. Ann. Probab. 33 1643–1697. MR2165575
- [4] BAIK, J., DEIFT, P. and JOHANSSON, K. (1999). On the distribution of the length of the longest increasing subsequence of random permutations. J. Amer. Math. Soc. 12 1119– 1178. MR1682248
- [5] BAIK, J., FERRARI, P. L. and PÉCHÉ, S. (2010). Limit process of stationary TASEP near the characteristic line. Comm. Pure Appl. Math. 63 1017–1070.
- [6] BAIK, J., FERRARI, P. L. and PÉCHÉ, S. (2014). Convergence of the two-point function of the stationary TASEP. In Singular Phenomena and Scaling in Mathematical Models 91–110. Springer, Cham. MR3205038
- [7] BAIK, J. and RAINS, E. M. (2000). Limiting distributions for a polynuclear growth model with external sources. J. Stat. Phys. 100 523–542.
- [8] BAIK, J. and RAINS, E. M. (2001). Symmetrized random permutations. In *Random Matrix Models and Their Applications. Math. Sci. Res. Inst. Publ.* 40 1–19. Cambridge Univ. Press, Cambridge. MR1842780
- [9] BILLINGSLEY, P. (1968). Convergence of Probability Measures. Wiley, New York.
- [10] BORODIN, A., CORWIN, I., FERRARI, P. and VETŐ, B. (2015). Height fluctuations for the stationary KPZ equation. *Math. Phys. Anal. Geom.* **18** Art. 20, 95. MR3366125
- [11] BORODIN, A., CORWIN, I. and GORIN, V. (2016). Stochastic six-vertex model. *Duke Math. J.* 165 563–624. MR3466163
- [12] BORODIN, A., FERRARI, P. L., PRÄHOFER, M. and SASAMOTO, T. (2007). Fluctuation properties of the TASEP with periodic initial configuration. J. Stat. Phys. 129 1055–1080.
- [13] BORODIN, A., FERRARI, P. L. and SASAMOTO, T. (2008). Transition between Airy₁ and Airy₂ processes and TASEP fluctuations. *Comm. Pure Appl. Math.* 61 1603–1629. MR2444377
- [14] BORODIN, A. and PÉCHÉ, S. (2008). Airy kernel with two sets of parameters in directed percolation and random matrix theory. J. Stat. Phys. 132 275–290.
- [15] BUKMAN, D. J. and SHORE, J. D. (1995). The conical point in the ferroelectric six-vertex model. *J. Stat. Phys.* **78** 1277–1309.
- [16] CATOR, E. and PIMENTEL, L. (2015). On the local fluctuations of last-passage percolation models. Stochastic Process. Appl. 125 879–903.

- [17] COLOMO, F. and PRONKO, A. (2013). Third-order phase transition in random tilings. *Phys. Rev. E* 88 042125.
- [18] COLOMO, F. and PRONKO, A. (2015). Thermodynamics of the six-vertex model in an L-shaped domain. Comm. Math. Phys. 339 699–728.
- [19] COLOMO, F. and SPORTIELLO, A. (2016). Arctic curves of the six-vertex model on generic domains: The tangent method. Available at arXiv:1605.01388.
- [20] CORWIN, I., FERRARI, P. L. and PÉCHÉ, S. (2012). Universality of slow decorrelation in KPZ growth. Ann. Inst. Henri Poincaré Probab. Stat. 48 134–150. MR2919201
- [21] CORWIN, I. and HAMMOND, A. (2013). Brownian Gibbs property for Airy line ensembles. *Invent. Math.* **195** 441–508.
- [22] CORWIN, I., LIU, Z. and WANG, D. (2016). Fluctuations of TASEP and LPP with general initial data. Ann. Appl. Probab. 26 2030–2082. MR3543889
- [23] FERRARI, P. L. and FRINGS, R. (2011). Finite time corrections in KPZ growth models. J. Stat. Phys. 144 1123–1150. MR2841918
- [24] FERRARI, P. L. and NEJJAR, P. (2015). Anomalous shock fluctuations in TASEP and last passage percolation models. *Probab. Theory Related Fields* **161** 61–109.
- [25] FERRARI, P. L. and SPOHN, H. (2006). Domino tilings and the six-vertex model at its free fermion point. J. Phys. A: Math. Gen. 39 10297–10306.
- [26] FERRARI, P. L. and SPOHN, H. (2006). Scaling limit for the space-time covariance of the stationary totally asymmetric simple exclusion process. *Comm. Math. Phys.* 265 1–44. MR2217295
- [27] FERRARI, P. L. and VETŐ, B. (2015). Tracy-Widom asymptotics for *q*-TASEP. *Ann. Inst. Henri Poincaré Probab. Stat.* **51** 1465–1485. MR3414454
- [28] FRÖHLICH, J. and PFISTER, C. (1987). Semi-infinite Ising model, I. Thermodynamic functions and phase diagram in absence of magnetic field. *Comm. Math. Phys.* 109 493–523.
- [29] GROENEBOOM, P. (1985). Estimating a monotone density. In *Proceedings of the Berkeley Conference in Honor of Jerzy Neyman and Jack Kiefer, II* (L. M. Le Cam and R. A. Olshen, eds.). 535–555. Chapman and Hall/CRC, Boca Raton, FL.
- [30] GROENEBOOM, P. (1989). Brownian motion with a parabolic drift and Airy functions. *Probab. Theory Related Fields* **81** 79–109.
- [31] GROENEBOOM, P. (2010). The maximum of Brownian motion minus a parabola. *Electron. J. Probab.* **15** 1930–1937.
- [32] IMAMURA, T. and SASAMOTO, T. (2005). Polynuclear growth model with external source and random matrix model with deterministic source. *Phys. Rev. E* **71** 041606.
- [33] JOCKUSH, W., PROPP, J. and SHOR, P. (1998). Random domino tilings and the arctic circle theorem. Available at arXiv:math.CO/9801068.
- [34] JOHANSSON, K. (2000). Shape fluctuations and random matrices. Comm. Math. Phys. 209 437–476. MR1737991
- [35] JOHANSSON, K. (2003). Discrete polynuclear growth and determinantal processes. *Comm. Math. Phys.* **242** 277–329. MR2018275
- [36] JOHANSSON, K. (2005). The Arctic circle boundary and the Airy process. *Ann. Probab.* **33** 1–30. MR2118857
- [37] KIPNIS, C. and VARADHAN, S. R. S. (1986). Central limit theorem for additive functionals of reversible Markov processes and applications to simple exclusions. *Comm. Math. Phys.* 104 1–19.
- [38] KRUG, J., MEAKIN, P. and HALPIN-HEALY, T. (1992). Amplitude universality for driven interfaces and directed polymers in random media. *Phys. Rev. A* **45** 638–653.
- [39] LIGGETT, T. M. (1976). Coupling the simple exclusion process. *Ann. Probab.* 4 339–356. MR0418291
- [40] LIGGETT, T. M. (1999). Stochastic Interacting Systems: Contact, Voter and Exclusion Processes. Springer, Berlin.

- [41] PRÄHOFER, M. and SPOHN, H. (2000). Universal distributions for growth processes in 1+1 dimensions and random matrices. Phys. Rev. Lett. 84 4882-4885.
- [42] PRÄHOFER, M. and SPOHN, H. (2002). Current fluctuations for the totally asymmetric simple exclusion process. In In and Out of Equilibrium (Mambucaba, 2000) (V. Sidoravicius, ed.). Progress in Probability 51 185-204. Birkhäuser, Boston, MA. MR1901953
- [43] PRÄHOFER, M. and SPOHN, H. (2002). Scale invariance of the PNG droplet and the Airy process. J. Stat. Phys. 108 1071-1106.
- [44] QUASTEL, J. and REMENIK, D. (2016). How flat is flat in a random interface growth? Available at arXiv:1606.09228.
- [45] SASAMOTO, T. (2007). Fluctuations of the one-dimensional asymmetric exclusion process using random matrix techniques. J. Stat. Mech. P07007.
- [46] SASAMOTO, T. and SPOHN, H. (2010). The crossover regime for the weakly asymmetric simple exclusion process. J. Stat. Phys. 140 209-231. MR2659278
- [47] SCHÜTZ, G. M. (2000). Exactly solvable models for many-body systems far from equilibrium. In Phase Transitions and Critical Phenomena (C. Domb and J. Lebowitz, eds.) 19 1–251. Academic Press, San Diego, CA.
- [48] SZÁSZ, D. and TÓTH, B. (1984). Persistent random walks in a one-dimensional random environment. J. Stat. Phys. 37 27-38. MR0774883
- [49] TAKEUCHI, K. A. (2012). Statistics of circular interface fluctuations in an off-lattice Eden model. J. Stat. Mech. **P05007**.
- [50] TAKEUCHI, K. A. and SANO, M. (2010). Growing interfaces of liquid crystal turbulence: Universal scaling and fluctuations. Phys. Rev. Lett. 104 230601.
- [51] TAKEUCHI, K. A. and SANO, M. (2012). Evidence for geometry-dependent universal fluctuations of the Kardar–Parisi–Zhang interfaces in liquid-crystal turbulence. J. Stat. Phys. 147 853-890.
- [52] TAKEUCHI, K. A., SANO, M., SASAMOTO, T. and SPOHN, H. (2011). Growing interfaces uncover universal fluctuations behind scale invariance. Sci. Rep. 1 34.
- [53] TRACY, C. A. and WIDOM, H. (1994). Level-spacing distributions and the Airy kernel. Comm. Math. Phys. 159 151-174.
- [54] TRACY, C. A. and WIDOM, H. (1996). On orthogonal and symplectic matrix ensembles. Comm. Math. Phys. 177 727–754. MR1385083
- [55] YAGUCHI, H. (1986). Stationary measures for an exclusion process on one-dimensional lattices with infinitely many hopping sites. *Hiroshima Math. J.* **16** 449–475.
- [56] ZINN-JUSTIN, P. (2000). Six-vertex model with domain wall boundary conditions and onematrix models. Phys. Rev. E 62 3411-3418.

S. CHHITA DEPARTMENT OF MATHEMATICAL SCIENCES **DURHAM UNIVERSITY** STOCKTON ROAD DURHAM, DH1 3LE UNITED KINGDOM

E-MAIL: sunil.chhita@durham.ac.uk

P. L. FERRARI INSTITUTE FOR APPLIED MATHEMATICS BONN UNIVERSITY ENDENICHER ALLEE 60 53115 BONN GERMANY E-MAIL: ferrari@uni-bonn.de

H. SPOHN ZENTRUM MATHEMATIK TU MÜNCHEN BOLTZMANNSTRASSE 3 D-85747 GARCHING GERMANY

E-MAIL: spohn@tum.de